# CLIMATIC CONDITIONS - IMPORTANT FACTOR OF THE GRAPES AND WINE TERROIR

Mariana GODOROJA, Gheorghe NICOLAESCU, Cornelia VOINESCO, Valeria PROCOPENCO, Olga MOGILDEA, Ion DOSCA, Dumitru VARTIC, Ina GRIZA

Technical University of Moldova, 48 Mircești Street, Chisinau, Republic of Moldova

Corresponding author email: m.godoroja@gmail.com

#### Abstract

The influence of terroir on the growth, development and productivity of the vineyard has been known since ancient times, but due to the increasingly changing climate, it is becoming an increasingly indispensable subject to study. The European continent remains to be affected by climate change, and the countries in the south-eastern part the most, or this was mentioned in the report 'Climate change, impacts and vulnerability in Europe 2020'. The frequency and intensity of climate changes will impose the need to adapt technologies, the diversification of vine varieties or the adaptation of existing ones. The average air temperature on the territory of the Republic of Moldova registers an average increase of approximately 0.01°C/year during the period 1887-2010. Recent years have also seen an increase in temperatures of over 1°C compared to 10-15 years ago. The amount of water coming from the precipitation is less and less, and reaches the lower limit of non-irrigated vine cultivation.

Key words: Climate change, Grapes, Terroir, Viticulture, Wine.

#### INTRODUCTION

Climate change affects the entire agricultural sector, having consequences on food security and the economy of countries in vulnerable regions, including the Republic of Moldova. Climate change does not avoid the vine culture either, which reacts significantly to it.

The climate and climatic changes are included in the category of risk factors that contribute to the development of agro-food enterprises, a fact confirmed in various studies (Godoroja et al., 2022; Godoroja et al., 2023; Midari et al., 2022; Mogildea, 2023; Mogildea et al., 2023; Nicolaescu et al., 2023; Nicolaescu et al., 2022).

The final quality of grapes and wine, respectively, depends on several factors. We can talk about the grape variety, the type of soil, the cultivation technique but also the climatic conditions. The last one is a very important factor. Alternating periods of water stress with sudden changes in temperature have a negative influence on the health of the barrels and subsequently of the wine.

Plants that are more vulnerable during these times will be more fragile and more susceptible to disease. Some pests that are not present in certain areas will migrate and be potential vectors of viruses on crops.

The purpose of the research reflected in this article is to study the role of climatic conditions and their changes through the prism of the development of the wine sector.

#### MATERIALS AND METHODS

For the study of this article, the following databases and information were used:

- Data from local meteorological stations;
- National Bureau of Statistics (NBS) of the Republic of Moldova;
- Ministry of Agriculture and Food Industry of the Republic of Moldova;
- Food and Agriculture Organization of the United Nations (FAO Faostat);
- International Organisation of Vine and Wine (OIV);
- Official documents and special literature etc. MS Office Excel (2019) was used for the mathematical processing of the data.

### RESULTS AND DISCUSSIONS

During the analysed period, 2017-2022, in the Central part (Codru Region) of the Republic of Moldova the average annual temperature was

 $11.6^{\circ}$ C. The minimum average temperature for this period was  $10.6^{\circ}$ C for 2021, and the maximum  $12.7^{\circ}$ C for 2020.

In the period, 2017-2022, the average temperature of January was -0.95°C. The average minimum temperature for this period was  $-4.2^{\circ}$ C for 2017, and the maximum  $1.5^{\circ}$ C for 2020. The average temperature of February was 1.37°C. The average minimum temperature for this period was -1.3°C for 2018, and the maximum 4.4°C for 2020. The average temperature of March was 5.32°C. The minimum average temperature for this period was  $0.8^{\circ}$ C for 2018, and the maximum  $8.4^{\circ}$ C for 2020. The average temperature of April was 10.98°C. The average minimum temperature for this period was 8.5°C for 2021, and the maximum 15.1°C for 2018. The average temperature of May was 16.55°C. The average minimum temperature for this period was 14.4°C for 2020, and the maximum 19.4°C for 2018. The average temperature of June was 21.83°C. The minimum average temperature for this period was 20.2°C for 2021, and the maximum 23.5°C for 2019. The average temperature of July was 23.0°C. The average minimum temperature for this period was  $22.1^{\circ}$ C for 2019, and the maximum  $24.0^{\circ}$ C for 2021. The average temperature of August was 23.58°C. The average minimum temperature for this period was 21.7°C for the year 2021, and the maximum 24.6°C for the year 2018. The average temperature of September was 17.95°C. The minimum average temperature for this period was 15.7°C for 2021, and the maximum 20.8°C for 2020. The average temperature of October was 12.3°C. The minimum average temperature for this period was  $10.2^{\circ}$ C for 2021, and the maximum  $14.6^{\circ}$ C for 2020. The average temperature of November was 5.48°C. The minimum average temperature for this period was 2.1°C for 2018, and the maximum 7.9°C for 2019. The average temperature of December was 1.72°C. The minimum average temperature for this period was -0.8°C for 2018, and the maximum 3.5°C for 2019 (Figure 1).

During the analysed period, 2017-2022, in the South and South-East part (Valul lui Traian and Stefan Regions), the average annual temperature was 12.13°C. The minimum average temperature for this period was 11.4°C

for 2021, and the maximum  $13.1^{\circ}$ C for 2020 (Figure 2).

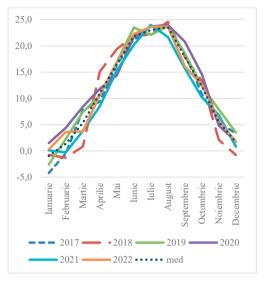


Figure 1. The mean temperature in the Central part (Codru Region) of the Republic of Moldova for the 2017-2022 years

Source: NBS & local meteorological stations (i-Metos), processed by authors

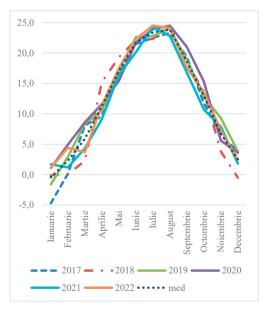


Figure 2. The mean temperature in the South and South-East part (Valul lui Traian and Stefan Regions) of the Republic of Moldova for the 2017-2022 years Source: NBS & local meteorological stations (i-Metos), processed by authors

In the period, 2017-2022, the temperature of January was -0.42°C. The minimum average temperature for this period was  $-4.7^{\circ}$ C for 2017, and the maximum  $1.7^{\circ}$ C for 2021. The average temperature of February was 2.25°C. The average minimum temperature for this period was 0°C for 2018, and the maximum 4.9°C for 2020. The average temperature of March was 5.9°C. minimum average temperature for this period was  $2.3^{\circ}$ C for 2018, and the maximum  $8.6^{\circ}$ C for 2020. The average temperature of April was 11.23°C. The minimum average temperature for this period was 9.1°C for 2021, and the maximum 15.2°C for 2018. The average temperature of May was 17.07°C. The minimum average temperature for this period was  $15.4^{\circ}$ C for 2020, and the maximum  $19.3^{\circ}$ C for 2018. The average temperature of June was 21.72°C. The minimum average temperature for this period was 20.1°C for the year 2021, and the maximum 22.6°C for the year 2019. The average temperature of July was 23.38°C. The average minimum temperature for this period was 22.3°C for the year 2019, and the maximum 24.5°C for the year 2022. The average temperature of August was 23.87°C. The minimum average temperature for this period was 22.8°C for 2021, and the maximum 24.5°C for 2020. The average temperature of September was 18.67°C. The minimum average temperature for this period was 16.8°C for the year 2021, and the maximum 21.0°C for the year 2020. The average temperature of October 12.95°C. The minimum temperature for this period was 10.7°C for 2021, and the maximum 15.3°C for 2020. The average temperature of November was 6.75°C. The minimum average temperature for this period was 3.8°C for 2018, and the maximum 9.3°C for 2019. The average temperature of December was 2.48°C. The minimum average temperature for this period was -0.5°C for 2018, and the maximum  $3.8^{\circ}$ C for 2019.

In the analysed period 2017-2022, in the Central part (Codru Region), the deviation of the average monthly temperature compared to the previous year of the same period (Figure 3), had values between -1.8 and 4.1°C for the month of January. For the February, the average monthly temperature deviation compared to the previous year of the same

period, had values between -4.7 and 3.9°C, March, the values between -7 and 6.6°C, in April, the values between -4.6 and 5.7°C. In the May, the average monthly temperature deviation compared to the previous year of the same period, had values between -2.6 and 3°C. In the June, the average monthly temperature deviation compared to the previous year of the same period, had values between -1.7 and 2.1°C. In the July, the average monthly temperature deviation compared to the previous

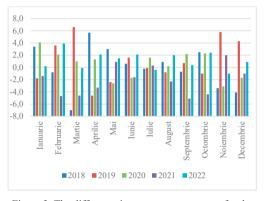


Figure 3. The difference in average temperature, for the same period, compared to the previous year in the Central part (Codru Region) of the Republic of Moldova for the 2018-2022 years

Source: NBS & local meteorological stations (i-Metos), processed by authors

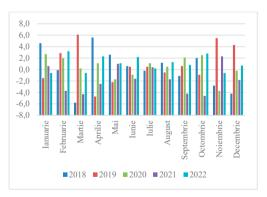


Figure 4. The difference in average temperature, for the same period, compared to the previous year in the South and South-East part (Valul lui Traian and Stefan Regions) of the Republic of Moldova for the 2018-2022 years

Source: NBS & local meteorological stations (i-Metos), processed by authors

year of the same period, had values between -0.4 and 1.6°C. In the August, the average

previous year of the same period, had values between -2.3 and 2°C. In the September, the average monthly temperature deviation compared to the previous year of the same period, had values between -5.1 and 2.2°C. For the month of October, the average monthly temperature deviation compared to the previous year of the same period, had values between -4.4 and 2.5°C. For the month of November, the average monthly temperature deviation compared to the previous year of the same period, had values between -3.4 and 5.8°C. In the December, the monthly temperature compared to the previous year of the same period, had values between -4.1 and 4.3°C. In the analysed period 2017-2022, in the South and South-East part (Valul lui Traian and Stefan Regions), the deviation of the average monthly temperature compared to the previous year of the same period (Figure 4), had values between -1.5 and 4.6°C for the month of January. In February, the values between -3.7 and 3.2°C, in March, the values between -5.8 and 6.1°C, in April, the values between -4.7 and 5.6°C, in May, the values between -2.2 and 2.6°C, in June, the values between -1.6 and 2.2°C. For the July, the average monthly temperature deviation compared to the previous year of the same period, had values between -0.2 and 1.1°C, in August, the values between -1.7 and 1.3°C, in September, the values between -4.2 and 2.1°C, in October, the values between -4.6 and 2.8°C, in November, the values between -3.7 and 5.5°C and in December, the monthly temperature deviation compared to the previous year of the same period, had values between -4.2 and 4.3°C.

monthly temperature deviation compared to the

Based on the multi-year data, a trend of increasing the average annual and monthly temperature and reducing the minimum temperatures is established.

The existing global warming makes the vegetation period shorter, the winemaking campaign starts earlier in the case of wine varieties.

The reduction of absolute minimum temperatures requires technological elements to increase the resistance of plants to frost and the selection of varieties with increased resistance to frost.

For the analysed period 2017-2022, the amount of precipitation in the Central Region (Codru) constituted values between 403 and 666 mm,

and for the South and South-East Region, the precipitation was within the limits of 352 and 574 mm. The average amount of precipitation for the Central Region (Codru) was 553.17 mm, and for the South and South-East - 448.33 mm (Figure 5).

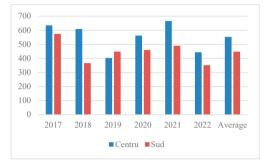


Figure 5. The yearly quantity of precipitation in the Central part (Codru Region), South and South-East part (Valul lui Traian and Stefan Regions) of the Republic of Moldova for the 2017-2022 years

Source: NBS & local meteorological stations (i-Metos), processed by authors

For January, the average amount precipitation in the Central Region (Codru) was 33.17 mm, the limits of the values between 9 and 83 mm, and for the South and South-East Region, the average was 18.33 mm, the limits of the values between 5 and 31 mm (Figure 6, Figure 7). For the month of February, the average amount of precipitation in the Central Region (Codru) was 31.33 mm, the limits of the values between 6-55 mm, and for the South and South-East Region, the average was 26.5 mm, the limits of the values between 3 and 63 mm. For the month of March, the average amount of precipitation in the Center Region (Codru) was 33 mm, the limits of the values between 1-103 mm, and for the South and South-East Region, the average was 25 mm, the limits of the values between 5 and 50 mm. For the April, the average amount of precipitation in the Central Region (Codru) was 46.83 mm, the limits of the values between 4 and 127 mm, and for the South and South-East Region, the average was 41.17 mm, the limits of the values between 4 and 85 mm. For May, the average amount of precipitation in the Central Region (Codru) was 50.17 mm, the limits of the values between 18-101 mm, and for the South and South-East Region, the

average was 44.33 mm, the limits of the values between 28-77 mm.

For the month of June, the average amount of precipitation in the Central Region (Codru) was 80.83 mm, the limits of values between 7 and 151 mm, and for the South and South-East Region, the average was 80.33 mm, the limits of values

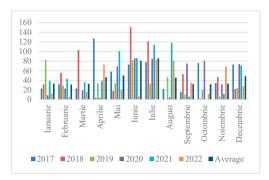


Figure 6. The month quantity of precipitation in the Central part (Codru Region) of the Republic of Moldova for the 2017-2022 years

Source: NBS & local meteorological stations (i-Metos), processed by authors

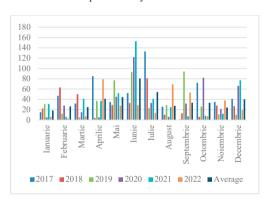


Figure 7. The month quantity of precipitation in the South and South-East part (Valul lui Traian and Stefan Regions) of the Republic of Moldova for the 2017-2022 years

Source: NBS & local meteorological stations (i-Metos), processed by authors

between 29 and 153 mm. For the month of July, the average amount of precipitation in the Central Region (Codru) was 85.67 mm, the limits of the values between 33 and 121 mm, and for the South and South-East Region, the average was 54.17 mm, the limits of the values between 14 and 133 mm. For the month of August, the average amount of precipitation in

Central Region (Codru) was 45.67 mm, the limits of the values between 1 and 11 mm, and for the South and South-East Region, the average was 27.5 mm, the limits of the values between 6 and 69 mm. For the month of September, the average amount of precipitation in the Central Region (Codru) was 32.5 mm, the limits of the values between 6 and 75 mm. and for the South and South-East Region, the average was 33.33 mm, the limits of the values between 1 and 94 mm. For the month of October, the average amount of precipitation in the Central Region (Codru) was 32 mm, the limits of the values between 1 and 81 mm, and for the South and South-East Region, the average was 33.5 mm, the limits of the values between 6 to 82 mm. For the month of November, the average amount of precipitation in the Central Region (Codru) was 33.33 mm, the limits of the values between 6 to 69 mm, and for the South and South-East Region, the average was 24.17 mm, the limits of the values between 11-38 mm. For the December, the average amount of precipitation in the Central Region (Codru) was 48.67 mm, the limits of the values between 22 and 74 mm, and for the South and South-East Region, the average was 40 mm, the limits of the values between 10 and 77 mm.

Based on the multi-year data, a tendency is established to reduce the annual amount of precipitation, which makes it saincreasingly necessary to irrigate the vineyards.

#### CONCLUSIONS

The average temperature in the analysed years was 11.6°C for the Central Region (Codru) and 12.1°C for the South and South-East Region.

Based on the multi-year data, a trend of increasing the average annual and monthly temperature and reducing the minimum temperatures is established.

The existing global warming makes the vegetation period shorter and the winemaking campaign starts earlier in the case of wine varieties.

The reduction of absolute minimum temperatures requires technological elements to increase the resistance of plants to frost and the selection of varieties with increased resistance to frost.

The average amount of precipitation in the analysed years was 553 mm for the Center Region (Codru) and 448 mm for the South region.

Based on the multi-year data, a tendency is established to reduce the annual amount of precipitation, which makes it increasingly necessary to irrigate the vineyards.

#### **ACKNOWLEDGEMENTS**

This research work was carried out with the support of project "Impact of macroenvironmental and geographical factors on bankruptcy and business performance of economic entities in the agri-food sector in the Republic of Moldova" under the State Program (2020 - 2024) with the code 20.80009.0807.26 funded by the National Agency for Research and Development (www.ancd.gov.md).

## REFERENCES

- Godoroja M., Nicolaescu Gh., Cociorva S., Voinesco C., Novac T., Procopenco V., ... Maţcu Gh. (2023). Condițiile climatice factor de risc în dezvoltarea sectorului agroalimentar. Sectorul agroalimentar realizări şi perspective: materialele Simpozionului Ştiinţific Internaţional, 11-12 noiembrie 2022, 102-108. Chişinău: Print-Caro. (https://conferinte.stiu.md/sites/default/files/evenime nte/Abstracts-Simpozion-Sectoru-Agroalimentar.pdf)
- Godoroja M., Nicolaescu Gh., Cociorva S., Voinesco C., Procopenco V., Mogîldea O., ... Maţcu Gh. (2023). Studiu multianual al condițiilor meteorologice cu referire la cultura viţei de vie prin prisma schimbărilor climatice actuale. Sectorul agroalimentar realizări şi perspective: materialele Simpozionului Ştiinţific Internaţional, 11-12 noiembrie 2022, 159-160. Chişinău: Print-Caro.
- Godoroja M., Nicolaescu Gh., Mogîldea O., Voinesco C., Novac T., Kimakovski A., ... Procopenco V. (2022). Condițiile meteorologice un factor important în dezvoltarea sectorului agricol în Republica Moldova. Universitatea Agrară de Stat din Moldova. Lucrări științifice. Vol. 56: materialele Simpozionului Științific Internațional: "Sectorul agroalimentar realizări și perspective", 19-20 noiembrie 2021. Chișinău: Print-Caro. 409-412.
- Godoroja M., Nicolaescu Gh., Voinesco C., Mogîldea O., Procopenco V., Vacarciuc L., ... Griza I. (2022). Analiza condițiilor climatice în diferite plaiuri viticole în contextul dezvoltării durabile a viticulturii. Universitatea Agrară de Stat din Moldova. Lucrări științifice. Vol. 55: Cadastru și drept: materialele

- Simpozionului Științific Internațional "Reglementarea utilizării resurselor naturale: realizări și perspective", dedicat aniversării a 70 ani de la fondarea Facultății Cadastru și Drept. Chișinău: CE UASM. 209-213.
- Maţcu Gh., Mogîldea O., Cociorva S., & Nicolaescu Gh. (2023). Regiunile vitivinicole din ţările Europei. Sectorul agroalimentar – realizări şi perspective: materialele Simpozionului Ştiinţific Internaţional, 11-12 noiembrie 2022, 100-101. Chişinău: Print-Caro.
- Midari V., Nicolaescu Gh., & Nicolaescu A. (2022).

  Riscurile în agricultură și managementul acestora în Republica Moldova. Universitatea Agrară de Stat din Moldova. Lucrări științifice. Vol. 56: materialele Simpozionului Științific Internațional: "Sectorul agroalimentar realizări și perspective", 19-20 noiembrie 2021. Chișinău: Print-Caro. 323-331.
- Mogîldea O. (2023). Importanța și clasificarea factorilor ecologici pentru cultura viței de vie. Sectorul agroalimentar realizări și perspective: materialele Simpozionului Științific Internațional, 11-12 noiembrie 2022, 93-94. Chișinău: Print-Caro.
- Mogîldea O., & Cociorva S. (2023). Diversitatea regiunilor vitivinicole în Republica Moldova. Sectorul agroalimentar realizări și perspective: materialele Simpozionului Științific Internațional, 11-12 noiembrie 2022, 131-132. Chișinău: Print-Caro.
- Nicolaescu Gh., Cociorva S., Voinesco C., Procopenco V., Mogîldea O., Dosca I., ... Griza I. (2023). Dinamica și perspectivele dezvoltării pieței vitivinicole moldave prin prisma comerțului international. Sectorul agroalimentar realizări și perspective: materialele Simpozionului Științific Internațional, 11-12 noiembrie 2022, 71-72. Chisinău: Print-Caro.
- Nicolaescu Gh., Godoroja M., Draghia L., Colibaba C., Nicolaescu A., Cotoros I., ... Mogîldea O. (2023). Studiul gradului de influență a factorilor de risc / progres în plan regional asupra dezvoltării entităților din sectorul agroalimentar al Republicii Moldova. Sectorul agroalimentar realizări și perspective: materialele Simpozionului Științific Internațional, 11-12 noiembrie 2022, 109-110. Chișinău: Print-Caro.
- Nicolaescu Gh., Godoroja M., Draghia L., Colibaba C., Cociorva S., Voinesco C., ... Cotoros I. (2023). Analiza nivelului factorilor de influență în plan ramural şi regional asupra dezvoltării entităților din sectorul horticol al Republicii Moldova. Sectorul agroalimentar - realizări şi perspective: materialele Simpozionului Științific Internațional, 11-12 noiembrie 2022, 149-150. Chișinău: Print-Caro.
- Nicolaescu Gh., Godoroja M., Draghia L., Colibaba C., Cociorva S., Voinesco C., ... Cotoros I. (2023). Rolul factorilor de influență în plan regional asupra dezvoltării entităților din sectorul vitivinicol al Republicii Moldova. Sectorul agroalimentar realizări și perspective: materialele Simpozionului

- *Științific Internațional, 11-12 noiembrie 2022,* 47-48. Chișinău: Print-Caro.
- Nicolaescu Gh., Midari V., Nicolaescu A., Cotoros I., Godoroja M., Nicolaescu AM., ... Maţcu G. (2022). Diversificarea factorilor de influență la dezvoltarea entităților în profil regional. Universitatea Agrară de Stat din Moldova. Lucrări științifice. Vol. 56: materialele Simpozionului Științific Internațional: "Sectorul agroalimentar realizări și perspective",
- *19-20 noiembrie 2021*. Chișinău: Print-Caro. 378-390
- Nicolaescu Gh., Mogildea O., Cociorva S., Nicolaescu A., Voinesco C., Cotoros I., ... Godoroja M. (2022). The influences degree of various factors on the development of enterprises in the grapes and wine sector. Scientific Papers. Series B. Horticulture, Vol. LXVI, No. 1. Bucureşti. 326-334.